


The Select II from Warner features an innovative body with flush-mounted doors and stainless steel hinges. Warner developed a piano style stainless steel hinge system to deliver the best customer value, while retaining an aerodynamic look. The Select II provides more storage, better security and improved durability. It is the perfect blend of added style, corrosion resistance and increased storage at the right price.

SEAMLESS QUALITY



Select II



Maximum Organized Storage

- Removable panel between compartments allows customized storage of long objects
- Divider trays and adjustable flat shelves provide storage compartment flexibility
- Easy door replacement/removal in minutes without need of tools
- Lift-and-lock tailgate gives quick one-handed access to cargo items
- Spring door holders keep doors in position during work and transport

Enhanced Durability and Safety

- Concealed hinges are protected from the elements and allow for less grinding of galvanneal coating during production
- Difficult to pry open flush-mounted,
 16-gauge double-panel doors
- Polished fuel-fill enhances the look and eliminates paint chipping from fuel runoff
- Punched bumper provides increased safety and grip with superior corrosion resistance
- Exclusive 5-year warranty guarantees construction and quality



Popular Options

- Flip-top construction for additional storage
- Recess in rear bumper for trailer hitch
- Sliding roller tops for security of items in loadspace
- Ladder racks
- Drawer units for customized storage
- Enclosed top construction for additional storage and security
- Compartment lighting for work at night
- Additional shelves and divider trays
- Taillights in rear compartments in lieu of bumper
- Master locking system for added security and ease-of-use
- Slam latch tailgate
- Pipe racks
- Through box between compartments for large article storage
- Grab handles for added safety
- Hold-downs in floor
- J-style hooks (fixed style, swivel style and three way locking)
- Rope rail for organization in loadspace

DESIGN YOUR NEXT WORK TRUCK.

Quality in the Details

| Doors | 16-gauge double- panel galvanneal |
|------------------------------|--------------------------------------|
| All latches | Compression T-style |
| Bulkhead | 14-gauge galvanneal |
| Floor material | 12-gauge treadplate |
| Front cross member | 1/4" formed steel |
| Rear cross member | 1/4" formed steel |
| Compartment tops | 14-gauge galvanneal |
| End panels (front and rear). | 14-gauge galvanneal |
| Fender panels | 14-gauge galvanneal |
| Intermediate panels | 16-gauge galvanneal |
| Cargo walls | 14-gauge galvanneal |
| All galvanneal steel | A60 coating |
| | |



98" SELECT PRO SPECIFICATIONS Warner 108" SELECT PRO SPECIFICATIONS Warne BODY MODEL WHEEL P-98-M-SW-U 24" 49.75" 98" 32" P-98-M-DW-U DW 40" 32" 42" 21" 52" P-108-M-SW-F 60" SW 108" 40" 33.5" N/A 25.5" 15" 49.75" P-108-M-DW-U 108" 40" 33.5 N/A 25.5 ' 19" 20" 54" P-108-M-DW-G 40" 49.75" 60" 108" 33.5 N/A 49" 25.5 19" 20" DW

Check out our entire line


of Warner truck and service bodies online at warnerbodies.com

P-108-M-DW-F

SELECT



CUSTOM BODIES




ENCLOSED TOPS




ALUMINUM BODIES

25.5 "

54"



HAULER BODIES



TOPPERS



TOOL BOXES



CRANE BODIES



DISTRIBUTED BY:



1699 South 8th Street PO Box 2076 Noblesville, IN 46061-2076 317.773.2100 317.773.1715 fax warnerbodies.com

