6' X 12' Tilt Trailer Single Axle









6' X 12' Tilt Trailer Single Axle

STANDARD FEATURES

- Tubular Tongue
- Dexter EZ Lube Axle (4" Drop)
- Slipper Spring Suspension
- Electric Brakes
- Adjustable Hydraulic Cushion Cylinder
- Diamond Plate Fenders
- 2K Swivel Jack
- LED Lights Rubber Mounted
- Adjustable 2-5/16" Ball Coupler or Pintle
- D-Ring Tie Downs (4) 5/8"
- (2) Banjo Eye Tie-Downs

- Hemlock or P/T Pine Decking (based on availability)
- Solar Charged Breakaway
- Sealed Wiring Harness
- 7-Way RV Plug
- Safety Chains
- Epoxy Primer
- Polyurethane Paint Finish
- Colors (standard): Black, Yellow, Red, Gray, Orange, Blue, Green
- Two Year Warranty

SPECIFICATIONS			
Model#	2.5CAM612TT	3CAM612TT	
GVWR:	5,980 lbs.	6,900 lbs.	
Empty Weight:	1,680 lbs.	1,700 lbs.	
Payload:	4,300 lbs.	5,200 lbs.	
Deck Length:	12'	12'	
Overall Width:	96"	96"	
Usable Deck Width:	72.5"	72.5"	
Deck Height:	16"	17"	
Axle Capacity:	6,000 lbs.	6,000 lbs.	
Radial Tire Size:	225/75R15LRD	235/80R16LRE	
Main Frame:	5"x3"x1/4" Angle	5"x3"x1/4" Angle	
Crossmembers:	3" Channel @ 4.1#	3" Channel @ 4.1#	
Tongue:	5"x3"x1/4" Tube	5"x3"x1/4" Tube	

OPTIONS AVAILABLE

- Spare Tire & Wheel
- Spare Tire Mount
- Winch Mount
- Oak Deck
- 3/16" Diamond Plate Decking
- Forklift Tread Package
- Aluminum Wheels
- Mud Flaps
- Additional D-Ring Tie Downs 5/8"

- Undercoating
- Custom Colors
- Galvanizing





Forklift Tread Package (optional)



Approach Plate w/(2) Banjo Eye Tie-Downs



Adjustable Cushion Cylinder



Heavy Duty Latch





Quality. Service. Value. **Dependability.**

4763 Zane Miller Drive Waynesboro, PA 17268 Toll Free: 800.378.7623 Fax: 800.279.7578



- - Galvanized Wheels

6' X 12' Tilt Trailer Tandem Axle









6' X 12' Tilt Trailer Tandem Axle

STANDARD FEATURES

- Wrap Around Tongue
- Dexter EZ Lube Axles (4" Drop)
- Slipper Spring Suspension
- Electric Brakes
- Adjustable Hydraulic Cushion Cylinder
- Diamond Plate Fenders
- 7K Jack
- LED Lights Rubber Mounted
- Adjustable 2-5/16" Ball Coupler or Pintle
- D-Ring Tie Downs (4) 5/8"
- (2) Banjo Eye Tie-Downs

SPECIFICATIONS

Model#	3.5CAM612TT	5CAM612TT
GVWR:	8,050 lbs.	11,960 lbs.
Empty Weight:	2,100 lbs.	2,300 lbs.
Payload:	5,950 lbs.	9,660 lbs.
Deck Length:	12'	12'
Overall Width:	96"	96"
Usable Deck Width (102):	75.5" (81")	75.5" (81")
Deck Height:	15"	16"
Axle Capacity:	3,500 lbs.	6,000 lbs.
Radial Tire Size:	205/75R15LRC	225/75R15LRD
Main Frame:	6"x4"x5/16" Angle	6"x4"x5/16" Angle
Crossmembers:	3" Channel @ 4.1#	3" Channel @ 4.1#
Tongue:	5" Channel @ 6.7#	5" Channel @ 6.7#

OPTIONS AVAILABLE

- 14' Deck
- Extra Deck Width (102")
- 12K Bolt-on Drop-Leg Jack
- Spare Tire & Wheel
- Spare Tire Mount
- Winch Mount
- Oak Deck
- 3/16" Diamond Plate Decking
- Hydraulic Surge Brakes (Free Backing)

Forklift Tread Package

Hemlock or P/T Pine Decking (based on availability)

Solar Charged Breakaway

Polyurethane Paint Finish

Gray, Orange, Blue, Green

Two Year Warranty

Colors (standard): Black, Yellow, Red,

Sealed Wiring Harness

7-Way RV Plug

Safety Chains

Epoxy Primer

- Aluminum Wheels
- Mud Flaps
- Additional D-Ring Tie Downs 5/8"
- Undercoating
- Custom Colors
- Galvanizing
- Galvanized Wheels





Tongue Area



Approach Plate w/(2) Banjo Eye Tie-Downs



Specifications subject to change without notice.



12-14 Printed in the USA

Quality. Service. Value. **Dependability.**

4763 Zane Miller Drive Waynesboro, PA 17268 Toll Free: 800.378.7623 Fax: 800.279.7578



Tilt Trailer Full Deck









Tilt Trailer Full Deck

STANDARD FEATURES

- Wrap Around Tongue
- Dexter EZ Lube Axles, 4" Drop (6 & 7 Ton)
- Dexter Oil Bath Straight Axle (8 Ton)
- Slipper Spring Suspension
- Electric Brakes (2) Axles
- Adjustable Hydraulic Cushion Cylinder
- Diamond Plate Fenders
- 7K Bolt-on Drop Leg Jack (12K on 8 Ton)
- LED Lights Rubber Mounted
- Adjustable 2-5/16" Ball Coupler or Pintle
- Stake Pockets (8)
- Tool Tray w/Lockable Lid

SPECIFICATIONS

Model#	6CAM18FTT	7CAM18FTT	8CAM18FTT
GVWR:	13,800 lbs.	16,100 lbs.	18,400 lbs.
Empty Weight:	3,080 lbs.	3,280 lbs.	3,990 lbs.
Payload:	10,720 lbs.	12,820 lbs.	14,410 lbs.
Deck Length:	18'	18'	18'
Overall Width:	102"	102"	102"
Usable Deck Width:	81"	81"	N/A
(w/4" drop axle)			
Usable Deck Width:	N/A	N/A	81"
(w/straight axle)			
Deck Height:	17"	17"	18"
Axle Capacity:	6,000 lbs.	7,000 lbs.	8,000 lbs.
Radial Tire Size:	235/80R16LRE	235/80R16LRE	215/75R17.5LRH
Main Frame:	6"x4"x5/16" Angle	6"x4"x3/8" Angle	6"x4"x1/2" Angle
Crossmembers:	3" Channel @ 4.1#	3" Channel @ 4.1#	3" Channel @ 4.1#
Tongue:	6" Channel @ 8.2#	6" Channel @ 10.5#	6" Channel @ 10.5#

OPTIONS AVAILABLE

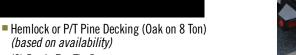
- 20' Deck Length
- Spare Tire & Wheel
- Spare Tire Mount
- 12K Bolt-on Drop Leg Jack (Standard on 8 Ton)
- Oak Deck (Standard on 8 Ton)
- 3/16" Diamond Plate Decking
- Power Up & Down (Dual 3" Cylinders)
- Gooseneck with Adjustable Coupler, Toolbox and Dual 12K Jacks
- Tool Box



- Winch Mount
- Forklift Tread Package
- Aluminum Wheels
- D-Ring Tie Downs 5/8"
- Mud Flaps
- Undercoating
- Custom Colors
- Galvanizing
- Galvanized Wheels

 $\parallel\!\!\mid$

DEXTER AXLE



- (2) Banjo Eye Tie-Downs
- Solar Charged Breakaway
- Sealed Wiring Harness
- 7-Way RV Plug
- Safety Chains
- Epoxy Primer
- Polyurethane Paint Finish
- Colors (standard): Black, Yellow, Red, Gray, Orange, Blue, Green
- Two Year Warranty



Approach Plate w/(2) Banjo Eye Tie-Downs



Tongue Area w/Tool Tray Lid



Adjustable Cushion Cylinder



Heavy Duty Latch





Specifications

without notice.

4763 Zane Miller Drive Waynesboro, PA 17268 Toll Free: 800.378.7623 Fax: 800.279.7578

Tilt Trailer Split Deck









Tilt Trailer Split Deck

STANDARD FEATURES

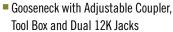
- Wrap Around Tongue
- Dexter EZ Lube Axles, 4" Drop (6 & 7 Ton)
- Dexter Oil Bath Straight Axle (8 Ton)
- Slipper Spring Suspension
- Electric Brakes (2) Axles
- Pallet Fork Carrier
- Adjustable Hydraulic Cushion Cylinder
- Diamond Plate Fenders
- 7K Bolt-on Drop Leg Jack (12K on 8 Ton)
- LED Lights Rubber Mounted
- Adjustable 2-5/16" Ball Coupler or Pintle
- Stake Pockets (8)
- Tool Tray w/Lockable Lid

SPECIFICATIONS

Model#	6CAM19STT	7CAM19STT	8CAM19STT
GVWR:	13,800 lbs.	16,100 lbs.	18,400 lbs.
Empty Weight:	3,280 lbs.	3,500 lbs.	4,230 lbs.
Payload:	10,520 lbs.	12,600 lbs.	14,170 lbs.
Deck Length:	19' (4' Stat., 15' Tilt)	19' (4' Stat., 15' Tilt)	19' (4' Stat., 15' Tilt)
Overall Width:	102"	102"	102"
Usable Deck Width:	81"	81"	N/A
(w/4" drop axle)			
Usable Deck Width:	N/A	N/A	81"
(w/straight axle)			
Deck Height:	17"	17"	18"
Axle Capacity:	6,000 lbs.	7,000 lbs.	8,000 lbs.
Radial Tire Size:	235/80R16LRE	235/80R16LRE	215/75R17.5LRH
Main Frame:	6"x4"x5/16" Angle	6"x4"x3/8" Angle	6"x4"x1/2" Angle
Crossmembers:	3" Channel @ 4.1#	3" Channel @ 4.1#	3" Channel @ 4.1#
Tongue:	6" Channel @ 8.2#	6" Channel @ 10.5#	6" Channel @ 10.5#

OPTIONS AVAILABLE

- Extra Deck Length (21' Max.)
- Power Up & Power Down (Dual 3" Cylinders)
- Spare Tire & Wheel
- Spare Tire Mount
- 12K Bolt-on Drop Leg Jack (Standard on 8 Ton)
- Oak Deck (Standard on 8 Ton)
- Winch Mount
- 3/16" Diamond Plate Decking
- Tool Box
- D-Ring Tie Downs 5/8"



- Galvanized Wheels



Heavy Duty Latch



Tongue Area

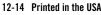


Adjustable Cushion Cylinder



Pallet Fork Carrier





Quality. Service. Value. **Dependability.**

Specifications

subject to change

without notice.

4763 Zane Miller Drive Waynesboro, PA 17268 Toll Free: 800.378.7623 Fax: 800.279.7578





- Hemlock or P/T Pine Decking (Oak on 8 Ton) (based on availability)
- (2) Banjo Eye Tie-Downs
 - Solar Charged Breakaway
 - Sealed Wiring Harness
 - 7-Way RV Plug
 - Safety Chains
 - Epoxy Primer
 - Polyurethane Paint Finish
 - Colors (standard): Black, Yellow, Red, Gray, Orange, Blue, Green
 - Two Year Warranty

- Forklift Tread Package
- Aluminum Wheels
- Mud Flaps
- Undercoating
- Custom Colors
- Galvanizing



Deckover - Full Tilt







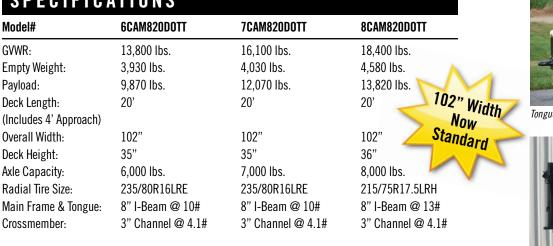


Deckover - Full Tilt

STANDARD FEATURES

- Steel Plated Tongue
- Dexter EZ Lube Axles (Oil Bath on 8 Ton)
- Slipper Spring Suspension
- Electric Brakes (2) Axles
- Adjustable Dual Hydraulic Cushion Cylinders
- LED Lights Rubber Mounted
- Stake Pockets and Rub Rail
- Adjustable 2-5/16" Ball Coupler or Pintle
- 12K Bolt-on Drop Leg Jack
- Hemlock or P/T Pine Decking (Oak on 8 Ton) (based on availability)
- Aluminum Tool Box
- SPECIFICATIONS

- Rear Impact Guard
- Mud Flaps
- D-Ring Tie Downs (6) 5/8"
- Solar Charged Breakaway
- Sealed Wiring Harness
- 7-Way RV Plug
- Safety Chains
- Epoxy Primer
- Polyurethane Paint Finish
- Colors (standard): Black, Yellow, Red, Gray, Orange, Blue, Green
- Two Year Warranty



OPTIONS AVAILABLE

- 96" Deck Width
- Extra Deck Length (22' and 24')
- Power Up & Power Down
- Spare Tire & Wheel
- Spare Tire Mount
- Oak Deck
- Winch Mount
- Torflex Axles
- Forklift Tread Package
- Knife Edge Approach
- Underbody Tool Box (14"x16"x36")
- Gooseneck with Adjustable Coupler and Dual 12K Jacks



- 3/16" Diamond Plate Decking
- Aluminum Wheels
- Wireless Remote (Power Option Only)
- Undercoating
- Additional D-Ring Tie Downs 5/8"
- Custom Colors
- Galvanizing
- Galvanized Wheels





Knife Edge Approach



Tongue Area



Gooseneck





Quality. Service. Value. Dependability.

4763 Zane Miller Drive Waynesboro, PA 17268 Toll Free: 800.378.7623 Fax: 800.279.7578

Deckover - Split Tilt









Deckover - Split Tilt

STANDARD FEATURES

- Steel Plated Tongue
- Dexter EZ Lube Axles (Oil Bath on 8 Ton)
- Slipper Spring Suspension
- Electric Brakes (2) Axles
- Adjustable Dual Hydraulic Cushion Cylinders
- LED Lights Rubber Mounted
- Stake Pockets and Rub Rail
- Adjustable 2-5/16" Ball Coupler or Pintle
- 12K Bolt-on Drop Leg Jack
- Hemlock or P/T Pine Decking (Oak on 8 Ton) (based on availability)
- Aluminum Tool Box
- SPECIFICATIONS
- Model# 6CAM824DOSTT 7CAM824DOSTT 8CAM824DOSTT 16,100 lbs. 18,400 lbs. GVWR: 13,800 lbs. **Empty Weight:** 4,480 lbs. 4.580 lbs. 5.130 lbs. Payload: 9,320 lbs. 11,520 lbs. 13,270 lbs. 24' (4' Stat., 20' Tilt) 24' (4' Stat., 20' Tilt) 24' (4' Stat., 20' Tilt) Deck Length: **Overall Width:** 102" 102" 102" Now Deck Height: 35" 35" 36" Axle Capacity: 6.000 lbs. 7.000 lbs. 8.000 lbs. Radial Tire Size: 235/80R16LRE 235/80R16LRE 215/75R17.5LRH Main Frame & Tongue: 8" I-Beam @ 10# 8" I-Beam @ 10# 8" I-Beam @ 13# Crossmembers: 3" Channel @ 4.1# 3" Channel @ 4.1# 3" Channel @ 4.1#

OPTIONS AVAILABLE

- 96" Deck Width
- Power Up & Power Down
- Spare Tire & Wheel
- Spare Tire Mount
- Oak Deck
- Winch Mount
- Torflex Axles
- Forklift Tread Package (Tilt Deck Only)
- Knife Edge Approach
- Underbody Tool Box (14"x16"x36")
- Gooseneck with Adjustable Coupler and Dual 12K Jacks

- Rear Impact Guard
- Mud Flaps
- D-Ring Tie Downs (8) 5/8"
- Solar Charged Breakaway
- Sealed Wiring Harness
- 7-Way RV Plug
- Safety Chains
- Epoxy Primer
- Polyurethane Paint Finish
- Colors (standard): Black, Yellow, Red, Gray, Orange, Blue, Green
- Two Year Warranty





Knife Edge Approach w/Forklift Tread Package



Adjustable Cushion Cylinders & Locking Mechanism



Tongue Area





Quality. Service. Value. **Dependability.**

Toll Free: 800.378.7623 Fax: 800.279.7578

www.camsuperline.com

4763 Zane Miller Drive Waynesboro, PA 17268

SUPERLINE

- 3/16" Diamond Plate Decking
 - Aluminum Wheels
 - Wireless Remote (Power Option Only)
 - Additional D-Ring Tie Downs 5/8" Undercoating

 - Custom Colors
 - Galvanizing
 - Galvanized Wheels

102" Width Standard

Heavy Duty Deckover - Split Tilt









Heavy Duty Deckover - Split Tilt

STANDARD FEATURES

- Steel Plated Tongue
- Dexter Oil Bath Axles
- Adj. Slipper Spring Suspension (12 Ton)
- Hutch H-9700 Suspension (20 Ton)
- Axle Springs: 3 Leaf (50,000 lb. Capacity) (20 Ton)
- Spring Park Brake On All Axles (Air Brake Only)
- Hi-Tensile Steel Construction
- Dual 12K 2-Speed Jacks (Bolt-On) (12 Ton)
- Dual 50K 2-Speed Jacks (Bolt-On) (20 Ton)
- Dual 4" Cushion Cylinders
- Nominal 2" Oak Deck
- LED Lights Rubber Mounted
- Tool Box
- Traction Bars

SPECIFICATIONS

Model#	12CAM825TESTT	12CAM825TASTT	20CAM825TASTT
GVWR:	31,900 lbs.	32,000 lbs.	51,750 lbs.
Empty Weight:	7,900 lbs.	8,000 lbs.	10,600 lbs.
Payload:	24,000 lbs.	24,000 lbs.	41,150 lbs.
Deck Length:	25' (5' Stat., 20' Tilt)	25' (5' Stat., 20' Tilt)	25' (5' Stat., 20' Tilt)
Overall Width:	102" Width	102" Width	102" Width
Deck Height:	36"	36"	37"
Axle Capacity:	12,000 lbs.	12,000 lbs.	22,500 lbs.
Radial Tire Size:	235/80R16LRE	235/80R16LRE	235/75R175LRH
Main Frame & Tongue:	12" I-Beam @ 16#	12" I-Beam @ 16#	14" I-Beam @ 22#
Crossmembers:	3" Channel @ 4.1#	3" Channel @ 4.1#	4" Channel @ 5.4#
Brakes:	Electric	Air w/ABS	Air w/ABS

OPTIONS AVAILABLE

- Underbody Tool Box (14"x16"x36")
- Spare Tire & Wheel
- Spare Tire Carrier (Under Bed)
- Additional D-Ring Tie Downs
- Aluminum Wheel Simulators (12 Ton)
- Aluminum Wheels (20 Ton)
- Undercoating
- Custom Colors
- Galvanizing

- Mud Flaps
- D-Ring Tie Downs (12) 1" (20 Ton)
- D-Ring Tie Downs (12) 3/4" (12 Ton)
- Steps (4)
- Adjustable Pintle Hitch
- Sealed Wiring Harness
- Safety Chains
- Rear Impact Guard
- 7-Way Pin Plug (Air) 7-Way RV Plug (Electric)
- Epoxy Primer
- Polyurethane Paint Finish
- Colors (standard): Black, Yellow, Red, Gray, Orange, Blue, & Green



Dual 4" Cushion Cylinders



Tongue Area



Rear Impact Guard

- Fifthwheel Attachment w/11' Upper Deck (20 Ton)
- Gooseneck w/Adjustable Coupler or King Pin and Dual 12K Jacks (12 Ton)





Quality. Service. Value. Dependability.

4763 Zane Miller Drive Waynesboro, PA 17268 Toll Free: 800.378.7623 Fax: 800.279.7578

